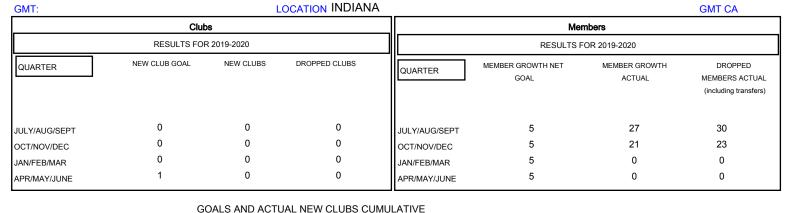
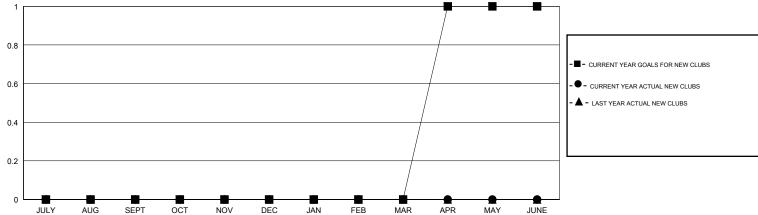
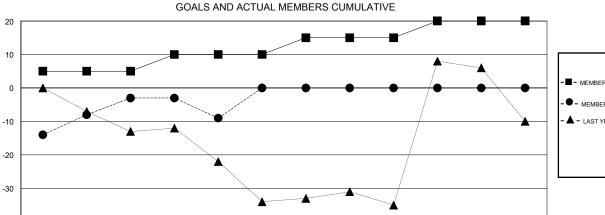
## MONTHLY MEMBERSHIP PROGRESS REPORT

## District 25 A









JAN

FEB

DEC

NOV

OCT

-■-	MEMBER G	ROWTH NET (	GOAL	
-●-	MEMBER G	ROWTH ACTU	JAL	
- 🛦 -	LAST YEAR	R MEMBERSH	IP ACTUAL	
				-

Results as of: 11/30/2019

DROPPED CLUBS: 0	
DROPPED MEMBERS	
DECEASED	9
CLUB CANCELLED	0
OTHER	44
TOTAL	53

AUG

SEPT

19 CLUBS OF 50 ADDED 1 OR MORE	GENDE
NEW MEMBERS	MALE
	FEMALE

MAR

APR

MAY

CLICK HERE FOR CUMULATIVE MEMBERSHIP DATA

ER DISTRIBUTION 853 (65.62%)

JUNE

447 (34.38%)

TOTAL FAMILY UNIT MEMBERS

168 FAMILY MEMBERS PAYING HALF DUES

JULY

326